# Standard Alloy Versions - Standard Size

## ORDER<sub>IT!</sub>

Ordering is Easy! See Page D-9.
Easy online ordering too!

- ▶ Temperatures to 750°F (399°C)
- Pressures to 700 PSI (48 bar)

Rugged, welded construction makes these 2-1/2" (63.5 mm) diameter design, alloy SureSite Indicators dependable over a long service life indoors and out.

#### 1. Mounting Configuration Types

To choose the best configuration for your application, focus on the process connections (connections where the liquid typically enters/leaves the SureSite).

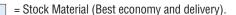
	Type AA	Type BA	Type CA	Type DA
	<b>Top and Bottom</b> Process Connections	Side and Side Process Connections	<b>Top and Side</b> Process Connections	Side and Bottom Process Connections
<b>L</b> = Length of Visual Indication	CtoC	Sa L & Cto C	CtoC	Sa
Typical Lengths*	C to C = L + 10-1/4" (260.4 mm)	C to C = L	C to C = L + 3-3/4" (95.2 mm)	C to C = L + 6-1/2" (165.1 mm)
Flag Material	Plastic (300°F/148.9°C) or Aluminum (750°F/399°C)			
Length of Indication (Uninterrupted)	240" (610 cm)			
Minimum Specific Gravity	0.39			

<sup>\*</sup> Dimensions vary due to connections, material and specific gravity.

Note: Additional materials, floats, connections and manufacturing techniques are available to extend lengths and operational capabilities. Please contact GEMS Sensors if the parameters above do not meet your requirements.

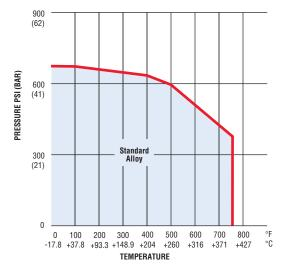
#### 2. Material

Housing and Float: 316 Stainless Steel Pressure/Temperature performance parameters for alloy SureSite versions are specified in the chart at right. Please consult the factory with temperature/pressure requirements that fall outside the parameters shown here.



Mate	Code	
Housing	Housing Float	
316L Stainless Steel	316L Stainless Steel	2
Carpenter 20	Hastelloy C276	3*
Hastelloy C276	Hastelloy C276	4*

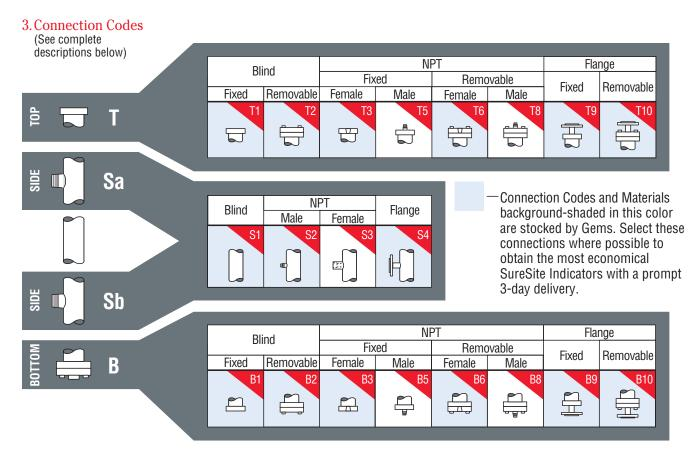
<sup>\*</sup> Consult factory for pressure/temperature capabilities.



Note: SureSite Indicators are available for temperatures as low as  $\mbox{-}200\mbox{°F}$  (-129°C).







**Connection Code Descriptions** 

Please provide all connections when completing the OrderIt! Product Check List (located on the following page). **Note**: Before selecting your connections, consider incorporating your vent and drain requirements.

#### T & B (Top and Bottom)

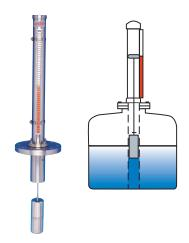
- T/B 1. Welded pipe cap
- T/B 2. Standard fixed flange/blind mating flange
- T/B 3. Welded pipe cap w/FNPT
- T/B 5. Welded pipe cap w/MNPT nipple
- T/B 6. Standard fixed flange/mating FNPT reducing flange
- T/B 8. Standard fixed flange/mating flange with MNPT nipple
- T/B 9. Welded pipe cap with ANSI flange
- T/B 10. Standard fixed flange/mating reducing flange spool

## Sa & Sb Sides

- S1. No connection
- S2. MNPT nipple
- S3. FNPT coupling
- S4. ANSI flange

## **Top Mount Units**

When it's not practical to access the side of a tank for liquid monitoring, look to SureSite Top Mount Indicators for the solution. Please consult with the factory for these specially configured indicators **1-800-378-1600**.





Need it quick? Choose materials and components with the color shading for 3-Day manufacturing and shipping. See the Product Configurator section at www. gemssensors.com for further details.

## Accessories – Pages D-16 to D-18

Make more of your SureSite® Indicator with the productivity-enhancing accessories found at the end of this section.

## • Indicating Scales

Add graduations to your flag indication.

#### Switch Modules

Control pumps, valves, alarms, etc. Mount externally on housing for infinite positioning.

#### Continuous Output Transmitters

Signal conditioned for compatibility with most electronic instruments to 300°F (149°C).

	Product	Check	Lici
_	LIUUUCL	CHCCK	பல

FAXIT!
860-747-4244

# Photocopy This Form

Use one form for each product type you are selecting.

This form may also be completed online at gemssensors.com for RFQ.

This is a ☐ Request for a Quote	Name	 
☐ Order P.O.#	Company	
Quantity Needed	Street	
Date Required/		
Shipping Method:	Phone ( )	
Partials Accepted:   Yes  No	Fax ( )	

# SureSite Indicators, Alloy Versions - Standard Size

### **Process Conditions**

This information is essential to the accurate and proper operation of your SureSite® Visual Level Indicators. Please complete fully and accurately.

- 1. Pressure: Operating \_\_\_\_\_\_ psig Maximum \_\_\_\_\_ psig 2. Temperature: Operating °F Maximum °F 3. Liquid Media:
- 4. Specific Gravity @ Operating Condition: \_
- 5. Viscosity:
- **6. Application Location:** □ Indoors □ Outdoors

# **Physical Configuration**

- 1. Mounting Configuration Types:
  - ☐ Type AA ☐ Type BA
- □ Type CA
- ☐ Type DA
- 2. Housing and Float Material
  - □ Code 2 □ Code 3 □ Code 4
- 3. Connection Codes Complete all 4 connection code lines. Check off NPT or Flange size where appropriate.
- ▼ Connection Code Number Goes Here. Connection Code Numbers and their descriptions are on Page D-8.

NPT	Flange			
□ 1/2" □ 1" □ 2" □ Other	□ 1/2" □ 1" □ 2" □ 0ther	□ 150# (RF) □ 600# (RF) □ Other		
NPT		Flange		
□ 1/2" □ 1" □ 2" □ Other	□ 1/2" □ 1" □ 2" □ 0ther	□ 150# (RF) □ 600# (RF) □ Other		
NPT		Flange		
□ 1/2" □ 1" □ 2" □ 0ther	□ 1/2" □ 1" □ 2" □ 2"	□ 150# (RF) □ 600# (RF) □ Other		
		-		
NPT		Flange		
	1/2"   1"   2"   Other	1/2"   1"   2"   1/2"   1"   2"     Other		

4. Length of Visual Indication – L: \_\_\_\_\_ inches (240", Max.). Connection to Connection Dimension – C to C: \_\_\_\_\_ inches.

5. Flag Type

Plastic flags available to 300°F (149°C). Aluminum flags only for temperatures to 750°F (399°C).

☐ Plastic (Orange and White) ☐ Aluminum (Black and Silver) □ Non-Standard: Specify: consult factory.

## Accessories (Pages D-16 to D-18)

- 1. Transmitters (Continuous Electrical Indication):
  - □ Low Temperature 300°F (149°C) □ Explosion-Proof ☐ High Temperature – 750°F (399°C)
- 2. J-Box/Signal Conditioners Accessories:
  - ☐ Terminal Strip ☐ 4-20 mA Output □ 0-12 VDC Output □ 0-5 VDC Output
- 3. Power Supply: ☐ 115 VAC (Input) /24 VDC (Output) □ 230 VAC (Input) /24 VDC (Output) (Optional)

Please contact GEMS Sensors Inc. for any configuration or special requirements not covered on this form. 800-378-1600

Quote: \$	Date Quoted:_	//
-----------	---------------	----

4. Switch Modules (Single Point):	Quantity (only if required)
a. □ SPST □ SPDT □ DPDT	120 VAC □ DPDT 24 VDC
b. ☐ Standard – 300°F (149°C)	☐ Explosion Proof
☐ High Temperature – 750°F	(399°C)

5. Indicating Scales:

arouning courses.					
$\hfill\Box$ Feet and Inches	$\square$ Inches	☐ Metric	$\square$ Blank		
☐ Custom Graduations; specify:					



**Special Instructions** (Materials, Connections, etc.)

Gems Sensors & Controls One Cowles Road Plainville, CT 06062-1198

860.747.3000 860.747.4244 fax www.gemssensors.com